Blower Accessory 2302 and 2303

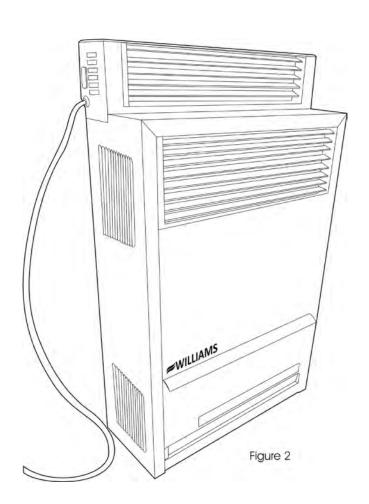
KIT No. 2302

C NOTE: ATTACH BLOWERS USING THESE (2) HOLES

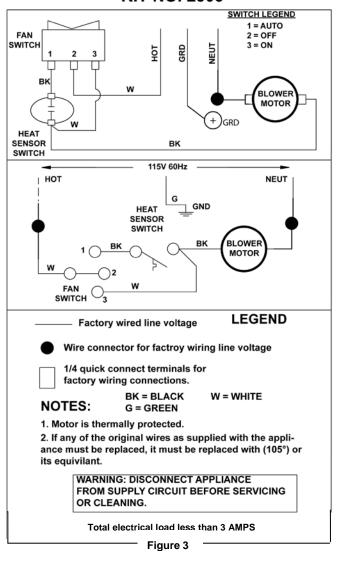
Black (HOT)

Selectory wired in a voltage only 16 Ga, 4/64 insulation, 105° C AVM wire or its equivalent 115V, 60Hz, - less than 3 amps.

Figure 1



KIT NO. 2303

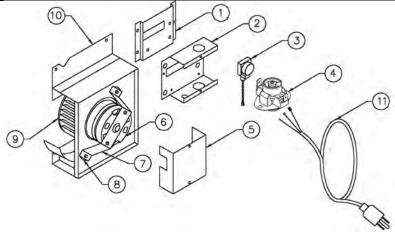


Blower Accessory 2302 and 2303

Replacement Parts List

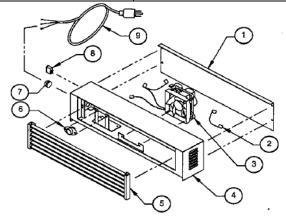
Model 2302

Ref. Number	Part Number	Description
1	6A24	Switch Box Bracket
2	6B33	Switch Box
3	P321017	Fan Switch (Pull Chain)
4	P332490	Automatic Fan Switch
5	6A23	Switch Box Cover
6	P130600	Motor
7	6A93	Motor Support
8	P128400	Vibration Isolator (2 Required)
9	P130700	Blower Wheel
10	6B64	Blower Frame
11	P323335	Plug and Cord



Model 2303

Ref. Number	Part Number	Description
1	8A128	Back Plate
2	P101000	Wire
3	8B94	Fan Blower Assembly
4	8B93	Blower Casing Assembly
5	8B90	Louver Assembly
6	P323095	Heat Sensor Switch
7	P500158	Strain Relief
8	P323080	Fan Switch
9	P323335	Plug and Cord



Note: Screws and bolts are standard hardware items and may be purchased locally.